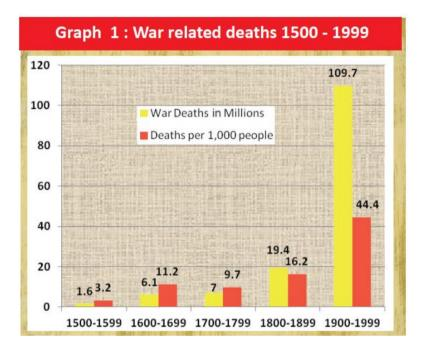


1. Read the following Bar graph and answer the below questions.

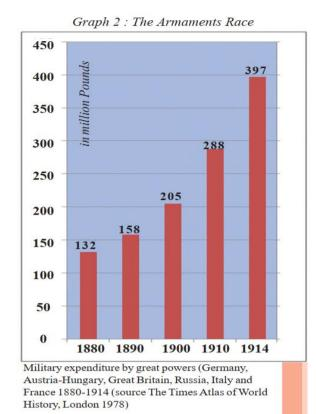


- a) In 16th century war related deaths?
- b) In 1900-1999, deaths per 1000 people?
- c) Why the war deaths century by century increased?
- d) This graph shows which period?
- 2. Read the following time line chart and answer the below questions.
 - a) In which year German attacked on USSR?
 - b) In which year UNO formed?
 - c) What was the incident took place in 1919?
 - d) First World War ended in which year?



www.digitalsocialteacher.in

APSSTF-Vizianagaram

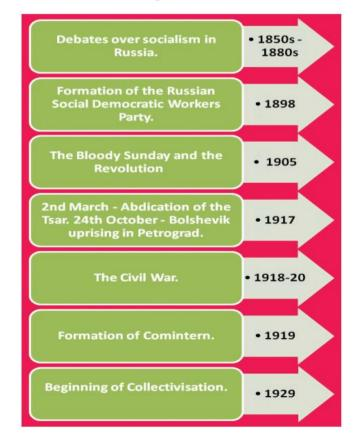


3. Read the following Bar graph and answer the below questions.

- a) This Bar graph shows which aspect?
- b) In which year highest money spent on Arms?
- c) How is the trend in spent money on Arms?
- d) This graph shows which period?

4. Read the following time line chart and answer the below questions.

- a) The Bloody Sunday took place in which country?
- b) When was of the Russian social Democratic workers party formed?
- c) Comintern formed in Which Year?
- d) The civil war period?



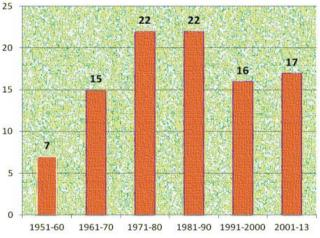
APSSTF-Vizianagaram

5. Read the following time line chart and answer the below questions.



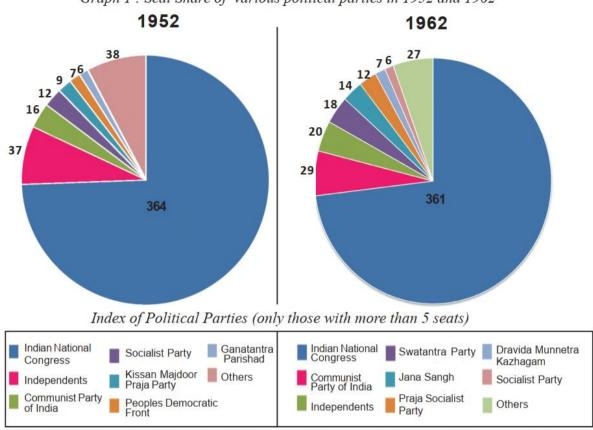
- a) Weimar Republic established in which Country?
- b) Write any two incidents which are Held in 1941?
- c) Finally which group got victory in World War II?
- d) What is the immediate cause for World War II?

- 6. Read the following Bar graph and answer the below questions.
 - a) In which period high number of Amendments held?
 - b) How many constitutional Amendments held during 1961-70?
 - c) In which period low number of Amendments held?
 - d) Which government made highest Constitution Amendments?



Graph 1 : Since the Constitution was adopted on 26th January 1950 till 2013 nearly 99 amendments were made.

7. Read the following Pie graph and answer the below questions.



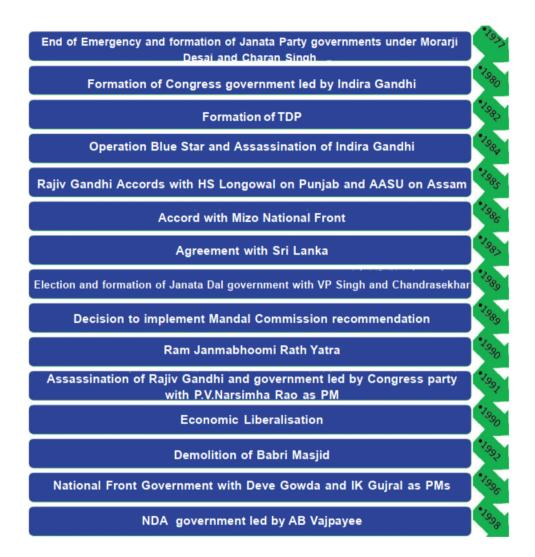
Graph 1 : Seat Share of various political parties in 1952 and 1962

- a) This graph shows which aspect?
- b) How many seats lose in 1962 by the Indian National congress than 1952?
- 8. Read the following Time line chart and answer the below questions.

Governin	g Parties Front 1989-199	Governing United Front 1996-1998	National Democratic Alliance 1998-2004
	6P; TDP ; Jammu & ational Conference	JKNC ; TDP; TMC; CPI; AGP; DMK; MGP; Samajwadi Par	ty JDU; SAD; AIADMK, JKNC; Trinamool Congress; Biju Janata Dal; Shiva Sena;
Supp	orting Parties	Supporting Parties	Supporting Parties
СР	М; СРІ, ВЈР	CPM	TDP
This is not a complete list of political parties that either supported for were part of the government. Often we have listed only those parties			
that had more §	or MPs		

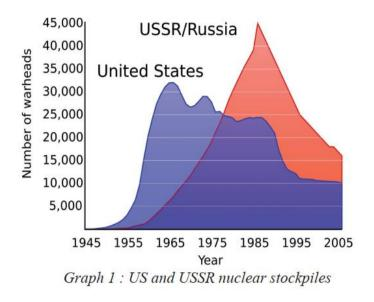
Coalition Governments and some political parties from 1980's

- a) The period of United Front government?
- b) Which parties were part in National Front government?
- c) TDP as supporting party, in which government?
- d) This Pie chart shows which aspect?
- 9. Read the following Time line chart and answer the below questions.



- a) When formation of TDP was took place?
- b) Which prime minister made agreement with Sri Lanka in 1987?
- c) Who were the prime ministers during National front government?
- d) Expand NDA.

10. Read the following graph and comment on it.



11. Read the following graph and comment on it.

